

MARINE CONSTRUCTION

HEAVY-CIVIL CONSTRUCTION

DESIGN-BUILD

WETA Central Bay O&M Ferry Terminal

WETA Seaplane LagoonFerry Terminal

WETA Downtown SF Ferry Terminal Expansion

Treasure Island Ferry Terminal & Breakwater




FERRY TERMINALS SAN FRANCISCO WATERFRONT

WETA South San Francisco Ferry Terminal

Con 10 10 10 10 10 10 10

WETA DOWNTOWN SAN FRANCISCO FERRY TERMINAL EXPANSION







WATER EMERGENCY WETA TRANSPORTATION **AUTHORITY**

2017-2020

\$79M

DESIGN AND CONSTRUCTION OF WATERSIDE AND LANDSIDE **TERMINAL**

TREASURE ISLAND FERRY TERMINAL & BREAKWATER





DESIGN-BUILD

TREASURE ISLAND SERIES 2, LLC


CONTRACTING **AGENCY**

2018-2021

\$33M

DESIGN AND CONSTRUCTION OF WATERSIDE AND LANDSIDE **TERMINAL**

WETA CENTRAL BAY OPERATIONS & MAINTENANCE TERMINAL





DESIGN-BUILD


WATER EMERGENCY TRANSPORTATION AUTHORITY

2016-2018

\$54M

DESIGN AND CONSTRUCTION OF WATERSIDE AND LANDSIDE OPERATIONS & MAINTENANCE TERMINAL

WETA ALAMEDA SEAPLANE LAGOON FERRY TERMINAL





DESIGN-BUILD


WATER EMERGENCY WETA **TRANSPORTATION AUTHORITY**

2019-2021

\$12M

DESIGN AND CONSTRUCTION OF WATERSIDE AND LANDSIDE **TERMINAL**

WETA SOUTH SAN FRANCISCO **FERRY TERMINAL**





DESIGN-BUILD

WATER EMERGENCY WETA TRANSPORTATION **AUTHORITY**

2010-2012

\$9M

DESIGN AND CONSTRUCTION OF SHORESIDE TERMINAL AND 35,000 SQ. FT. UPLAND IMPROVEMENTS